

UVic CES Faculty Report for Courses Offered in FA (201705)

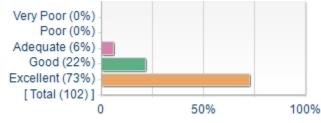
UVic Course Experience Survey - Summer 2017

Project Audience 373 Responses Received 103 Response Ratio 28%

Creation Date Wed, Sep 20, 2017

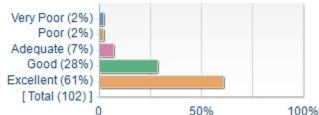


I Instructor's Teaching - Students' Ratings on the Following Statements:



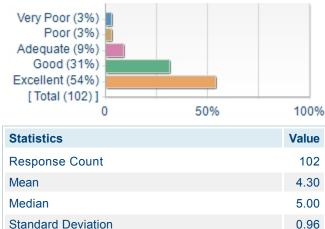
Statistics	Value
Response Count	102
Mean	4.67
Median	5.00
Standard Deviation	0.59

3. The instructor motivated you to learn in this course

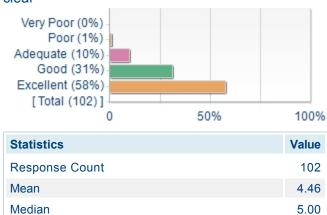


Statistics	Value
Response Count	102
Mean	4.44
Median	5.00
Standard Deviation	0.86

5. The instructor ensured that your assignments and tests were returned within a reasonable time

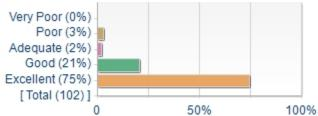


1. The instructor was prepared for course sessions 2. The instructor's explanations of concepts were clear



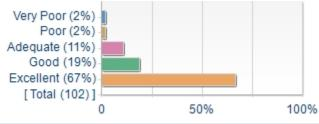


Standard Deviation



Statistics	Value
Response Count	102
Mean	4.67
Median	5.00
Standard Deviation	0.67

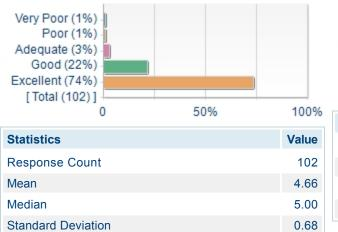
6. The instructor was helpful in providing feedback to you to improve your learning in this course

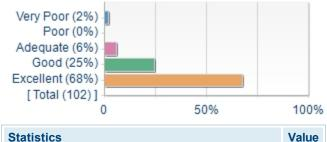


Statistics	Value
Response Count	102
Mean	4.46
Median	5.00
Standard Deviation	0.91

0.71



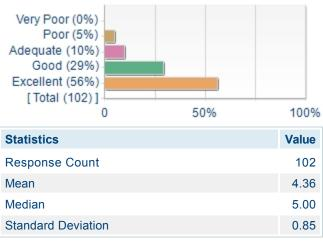




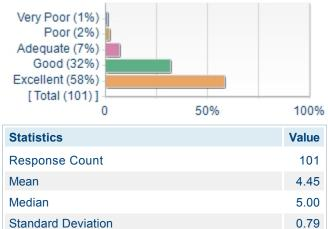
Statistics	Value
Response Count	102
Mean	4.56
Median	5.00
Standard Deviation	0.78

Il Course Design - Students' Ratings on the Following Statements:

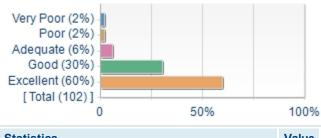




2. The materials provided for learning the course content (e.g. handouts, posted material, lab manuals) were clear

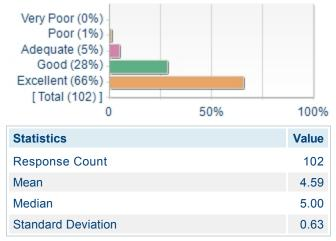


3. The assigned work helped your understanding of 4. The course provided opportunities for you to the course content

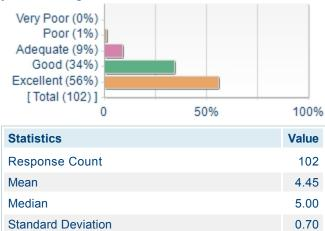


Statistics	value
Response Count	102
Mean	4.44
Median	5.00
Standard Deviation	0.85

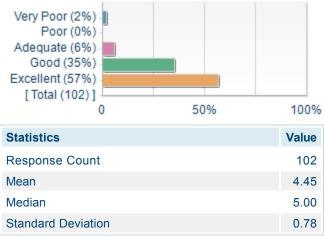
become engaged with the course material, for example through class discussions, group work, student presentations, on-line chat, or experiential learning



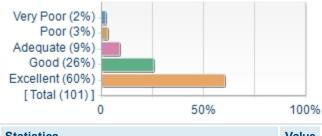
5. The methods of assessment used to evaluate your learning in the course were fair



7. Overall, the course offered an effective learning experience



6. The course provided relevant skills and information (e.g. to other courses, your future career, or other contexts)



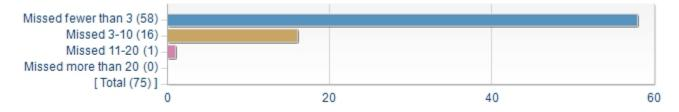
Statistics	Value
Response Count	101
Mean	4.40
Median	5.00
Standard Deviation	0.92

III Statements About The Students:

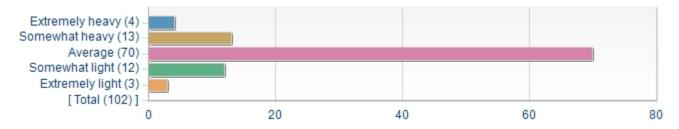
Interest (63) Program requirement (27) Reputation of Instructor (2) Reputation of course (1) [Total (102)] 0 20 40 60 80

My primary reason for taking the course.

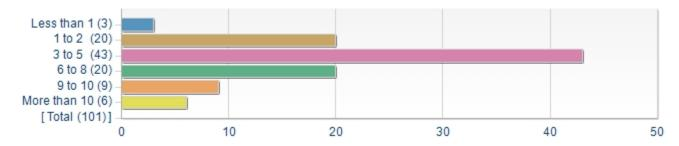
The approximate number of classes or labs that I did not attend




Relative to other courses I have taken at UVic, the workload in this course was



The approximate number of hours per week I spent studying for this course outside of class time:

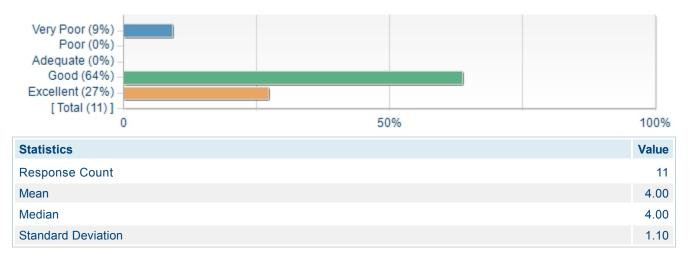


As a result of my experience in this course, my interest in the material:

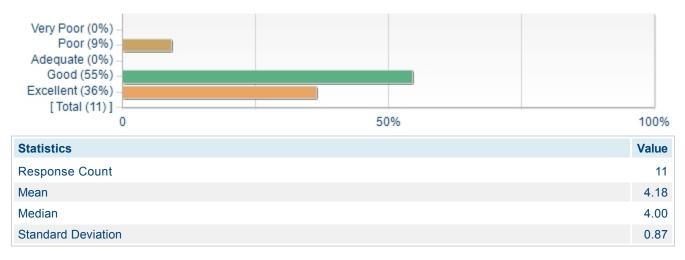


IV Additional Statments:

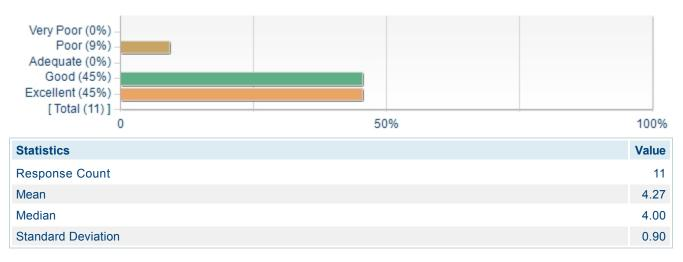
The course/instructor has fostered progress in my skills (i.e. musical, technical, ensemble, research, writing).



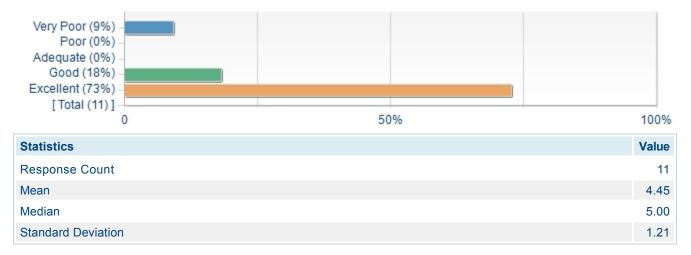
The knowledge I gained in this course has inspired me to greater understanding of the subject.



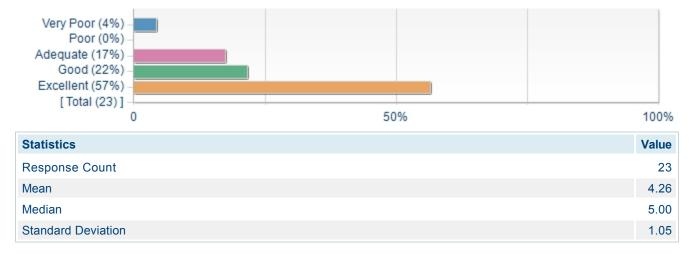
The course/instructor has encouraged initiative, intellectual curiosity and critical thinking.



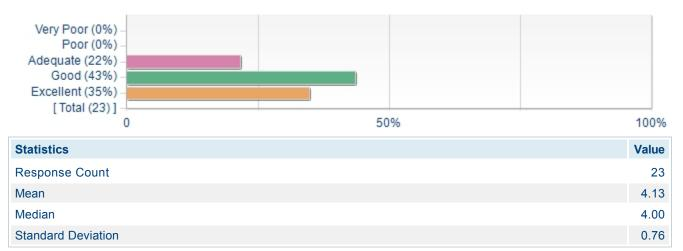
The course has fostered my creativity, intellectual development and musicianship.



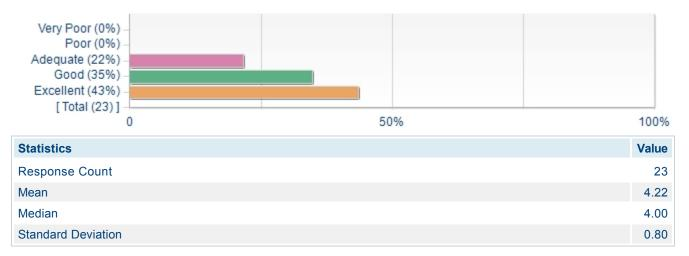
The course helped me to develop my creative potential within the discipline.



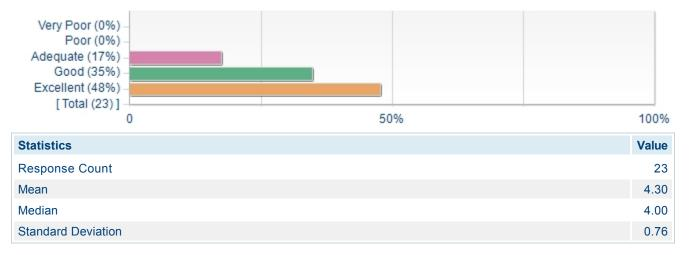




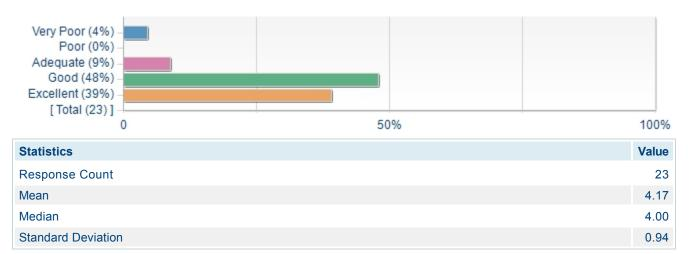
The technical support is appropriate to the course.



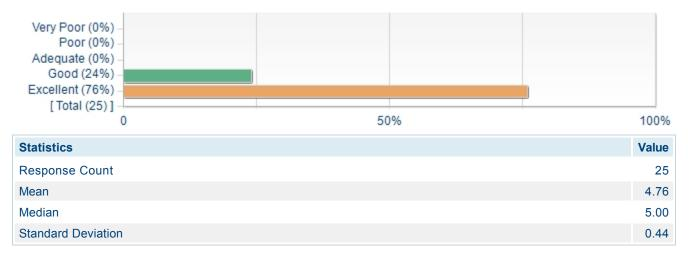
The course helped me to think about the possibilities available to this discipline.



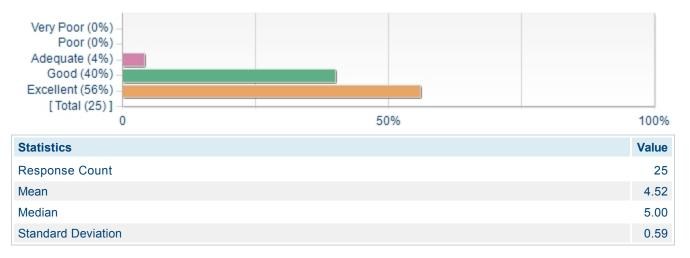
The course helped me understand how to express my ideas effectively.



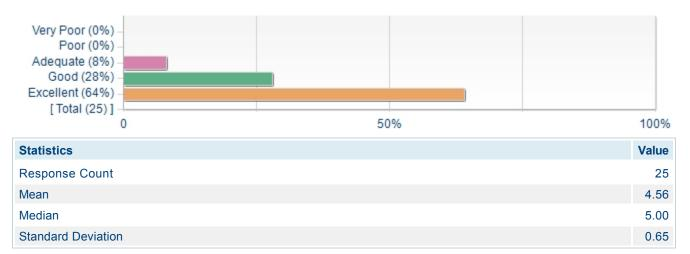
The classes began on time.



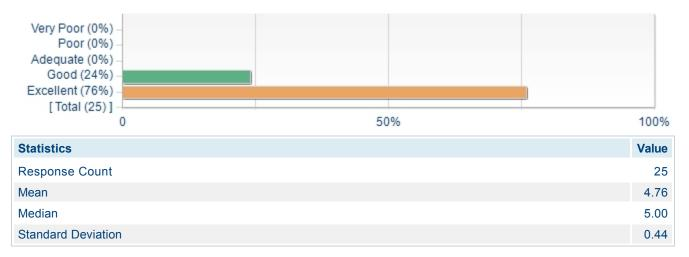
The course content prepared you for the assignments and/or exam.



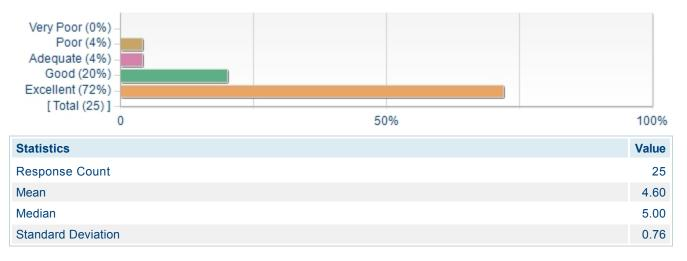
The instructor made good use of the course pack and/or text.



The instructor helped to keep discussions focused, relevant and coherent.



I would take another class from instructor .



CES Roll-up by Faculty Code Report (FA 201701)

My Instructor gave time in class to complete this survey.

Options	Count	Percentage
Yes	38	39%
No	34	35%
Does not apply (online course, field course, etc.)	25	26%